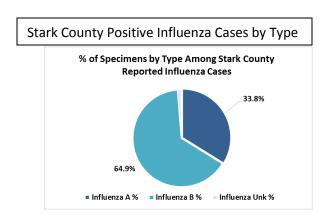
Stark County's Influenza Weekly Report Week 5 (1/26/2020 – 2/1/2020)



During Week 5:

- Stark County had 48 influenza-associated hospitalizations.
- Nationally, 10 influenza-associated pediatric deaths were reported.
- During Week 5, the following specimens were collected nationally from public health laboratories:

Type/Subtype		Week 5	% Week 5	
Influenza A		898	65.8%	
	(H1N1)pdm09	810	95.7%	
	H3N2	36	4.3%	
	subtyped			
Influenza B		467	34.2%	
	Yamagata	2	0.5%	
	Victoria	393	95.5%	
	The remainder were not subtyped			

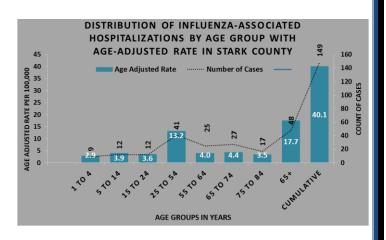


So Far this Year:

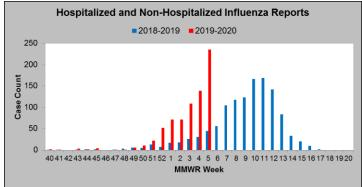
- There have been 147 influenza-associated hospitalizations in Stark County since 9/29/2019.
 - Median age of 54.5, range of 6 months to 90 years of age
- The national cumulative rate of influenza-associated hospitalizations was 35.5 per 100,000.
- Nationally, 78 influenza-associated pediatric deaths have been reported
- Up to Week 5, the following specimens were collected nationally from public health laboratories:

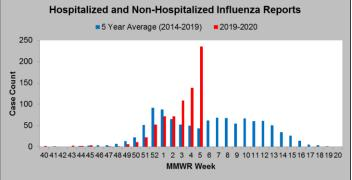
Type/Subtype		YTD	% YTD		
Influenza A		11670	47.8%		
	(H1N1)pdm09	10087	88.9%		
	H3N2	1255	11.1%		
	The remainder were not subtyped				
Influenza B		12733	52.2%		
	Yamagata	168	1.7%		
	Victoria	9765	98.3%		
	The remainder were not subtyped				

Stark County Age Adjusted & Cumulative Rate of Influenza-Associated Hospitalizations per 100,000.



Graph 1: Hospitalized and Non-Hospitalized Influenza Cases Reported to the Local Health Department.

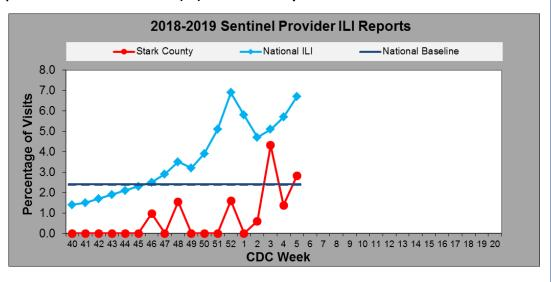




◆ There were 236 cases of hospitalized or non-hospitalized influenza reported for Week 5 in Stark County; 45 at the same time last year. Stark County increased to 733 cases reported so far this year; 179 reported this time last year.

Graph 2: Sentinel Provider Reported Influenza Like Illness (ILI) in Stark County.

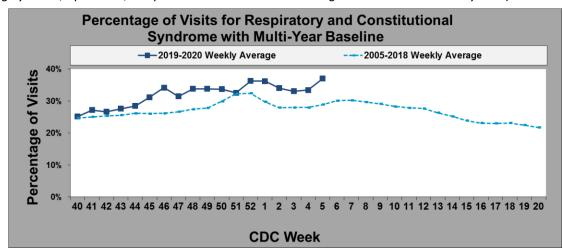
During Week 5, Stark County Sentinel Providers reported 2.8% of visits for ILI. The national reports show that 6.7% of ED visits are due to ILI, above the 2.4% baseline.



Graph 3: Emergency Department Visits for Respiratory and Constitutional Syndromes.

(Source: Health Monitoring Systems, EpiCenter, Hospital and Stat Care Patient Registration Surveillance System)

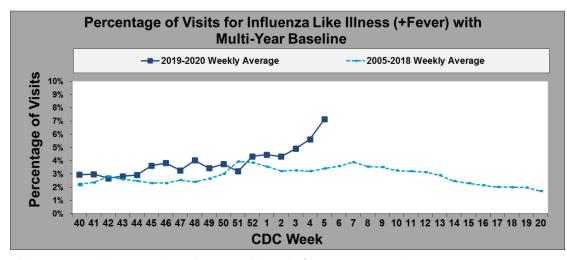
◆ During week 5, ED and Stat Care visits for respiratory and constitutional syndrome increased to 37% of ED visits, above the multiyear baseline average.



Graph 4: Emergency Department (ED) Visits for Influenza Like Illness (+Fever).

(Source: Health Monitoring Systems, EpiCenter, Hospital and Stat Care Patient Registration Surveillance System)

◆ ED and Stat Care visits for ILI + Fever for MMWR Week 5 sharply increased to 7.14% of ED visits, well above the multi-year average.

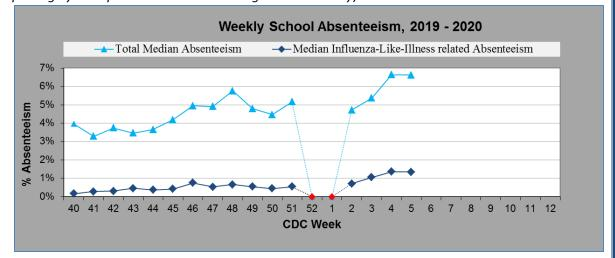


- All data presented in this weekly report are preliminary and may change as additional information is received.
- Multiyear averages included in this weekly report do not include the 2009/2010 H1N1 season.
 - If you have any questions please contact Avi Joseph at 330.493.9914 or josepha@starkhealth.org or Amanda Archer at 330.489.3327 or aarcher@cantonhealth.org

Graph 5: Stark County School Absenteeism.

(Source: Voluntary reporting by multiple school districts throughout the county)

◆ During Week 5, 47 schools reported an ILI absenteeism percentage of 1.34%, while total absences were reported as 8.17%.



Map: Weekly Geographic Influenza Activity Estimates Reported by State and Territorial Epidemiologists Syndromes.

(Source: Health Monitoring Systems, EpiCenter, hospital and stat care patient registration surveillance system)

 During Week 5, Ohio reported widespread influenza activity, along with 47 other states and Puerto Rico No Activity –Guam Sporadic – USVI Local- DC Regional – 2 states







Canton City Public Health cantonhealth.org



Massillon City
Health Department
massillonohio.com/health



Stark County Health Department starkhealth.org

- All data presented in this weekly report are preliminary and may change as additional information is received.
- Multiyear averages included in this weekly report do not include the 2009/2010 H1N1 season.
 - If you have any questions please contact Avi Joseph at 330.493.9914 or josepha@starkhealth.org or Amanda Archer at 330.489.3327 or aarcher@cantonhealth.org